

RECEIVING
SYSTEMS FOR
BULK MATERIALS







HORIZONTAL DRAG CONVEYORS Standard features many competitors don't offer as options!

- One-piece take-up for easy service.
- Shaft-mount reducers.



- Open-barrel pintel chain & UHMW flights.
- TEFC motors.
- Stainless steel covers included.

PRODUCTIVITY = PROFIT

Waconia towers provide speed, capacity and accountability that's unmatched!

- Overhead storage from 60 to 240 tons!
- 4 to 13 separate bins!

- 60 to 150 tph throughput.
 Single and two-blender designs.
 Controls can be mounted at a remote site up to 200 feet away.
- Manual or totally computerized.



INCLINE BULK CARRIER

Look all you want, you won't find a better design!



- Over 3,000 installations worldwide.
- Inclines up to 60 degrees.
- Flood feed hopper without worrying about overloading.
- Divider plates are bolted in (not welded) so they can be replaced. Abrasion resistant or stainless steel.
- Enclosed take-ups simplify service.Variety of chain and paddle options.
- Totally sealed against water infiltration. Bury in the dirt, no concrete pit required!



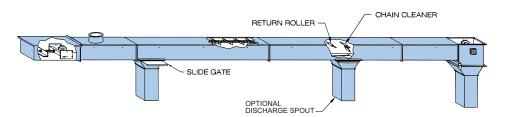
ELEVATED OFFICE WITH A VIEW

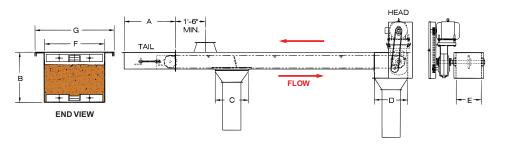
■ Insulated for sound and air conditioned.

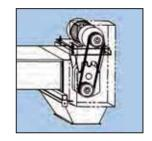
ALLEY DRAG CONVEYOR

■ Extra-wide floor grate for fast, easy and safe unloading

MODELS DC-1210, DC-1214 & DC-1614 ENCLOSED OVERHEAD DRAG CONVEYORS







	Α	В	С	D	E	F	G
DC-1210	2'-7"	10°	20"	20°	15"	12"	16"
DC-1214	3'-6"	14"	30"	22°	15"	12"	16"
DC-1614	3'-6"	14"	30"	22°	19"	16"	20"

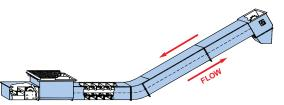
Shaft Mounted Reducer


SPECIFICATIONS

Construction: Head — 3/16 #304 ss
Tail — 10 ga #304 ss
Trough — 12 ga #304 ss
Gearbox: Industrial grade
Capacity: DC-1210 → 60 to 120 tons per hour*
DC-1214 → Up to 200 tons per hour*
DC-1614 → Up to 250 tons per hour*

Motor: 220/440V - 3 ph - 60 hz, 1750 rpm Sprockets: Hardened tooth (head and tail) Chain: Heavy duty open barrel pintle chain Flights: UHMW paddles

DC-1219, DC-1419, DC-1621& DC-2021 ENCLOSED DRAG CONVEYORS





Load-out direct to truck.

MODELS BC-1200 & BC-1800 ENCLOSED DRAG CONVEYORS

WACONIA BULK CARRIER™

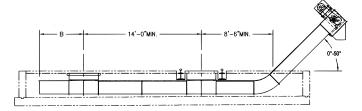
Load-in direct to screw - no leg required.

8'-6" MIN.

TRACK & TRUCK

8'-6" MIN.

TOP VIEW



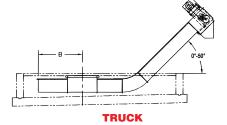
Flood-Feed Inlet Hopper

Shaft Mounted Reducer

TRACK & TRUCK

TRUCK & TRACK

TOP VIEW TRACK



SPECIFICATIONS

	Α	В	С	D	E	F
DC-1219	1'-7"	5'-3"	1'-9"	1'-0"	1'-7"	1'-7"
DC-1419	1'-7"	5'-4"	1'-9"	1'-2"	1'-9"	1'-7"
DC-1621	1'-9"	5'-1"	2'-2"	1'-4"	2'-4"	1'-9"
DC-2021	1'-9"	5'-7"	2'-6"	1'-8"	2'-8"	1'-9"

Construction:	Head — 3/16" #304 ss
	Tail — 10 ga #304 ss
	Trough — 12 ga #304 ss
Chain:	#88 or #308 open barrel
	high grade steel
Capacity:	DC-1219 → 150 tons per hour*
	DC-1419 → 200 tons per hour*
	DC-1621 → 250 tons per hour*

DC-2021 → 300 tons per hour*

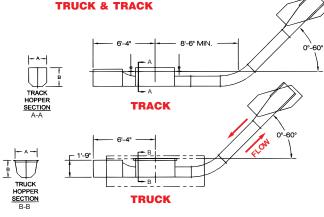
Motor: 220/440V - 3 ph - 60 hz, 1750 rpm Sprockets: Hardened tooth (head and tail) Flights: UHMW paddles Gearbox: Industrial grade Covers: Grate & hopper covers supplied

OPTIONS

Additional truck and/or rail hoppers Multiple inlets







10'-0" -- 4'-0" ---

SPECIFICATIONS

Construction: Head — 3/16" mild steel or ss Tail — 3/16" mild steel or 10 ga. ss Trough — 3/16" mild steel or 10 ga. ss Chain: #102-B High grade steel with s.s. pins

Flights: BC-1200 — 1/4" steel with UHMW paddles BC-1800 — UHMW paddles Gearbox: Industrial grade

Capacity: BC-1200 → 90 tons per hour* BC-1800 → 120 tons per hour*

Motor: 220/440V - 3 ph - 60 hz, 1750 rpm Sprockets: Chilled rim (head and tail) Covers: Grate & hopper covers supplied

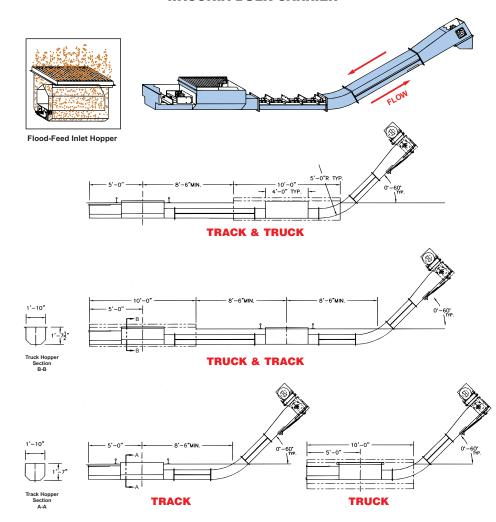
OPTIONS

Additional truck and/or rail hoppers Multiple outlets Multiple feed points

	Α	В	C	D
BC-1200				
TRACK	1'-9"	1'-9"	1'-1"	1'-9"
BC-1800 TRACK	2'-3"	2'-0"	1'-7"	2'-3"
BC-1200 TRUCK	2'-3"	1'-11"	1'-1"	1'-9"
BC-1800 TRUCK	2'-9"	1'-11"	1'-7"	2'-3"

MODEL BC-1200-SP ENCLOSED DRAG CONVEYOR

WACONIA BULK CARRIER™



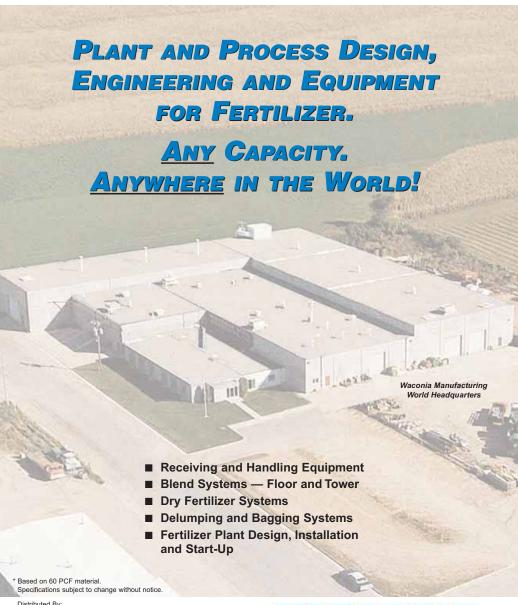
SPECIFICATIONS

Construction: 12 ga #304 stainless steel
Chain: #188 high grade steel with s.s. pins
Sprockets: Chilled rim (head and tail)
Gearbox: Industrial grade
Flights: UHMW paddles with 2 steel
cleaner paddles
Capacity: 50 - 90 tons per hour*

Motor: 220/440V - 3 ph - 60 hz, 1750 rpm Covers: Grate & hopper covers supplied

OPTIONS

Multiple outlets Multiple feed points Additional truck and/or rail hoppers



Distributed By:



33 East 8th Street • Waconia, MN (USA) 55387 (612) 442-4450 • FAX (612) 442-5923 Printed in USA